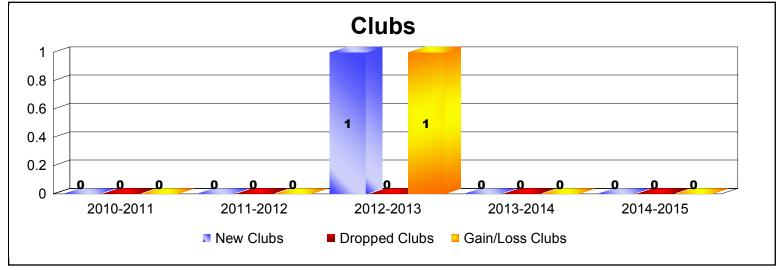
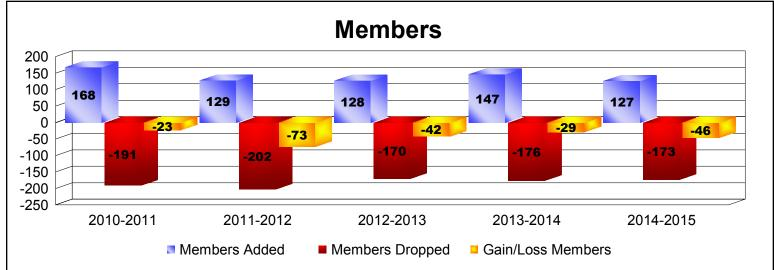
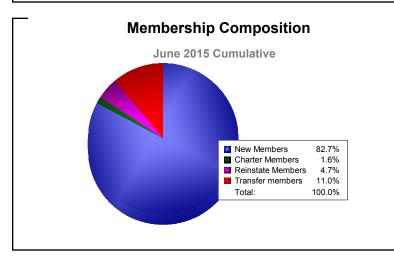
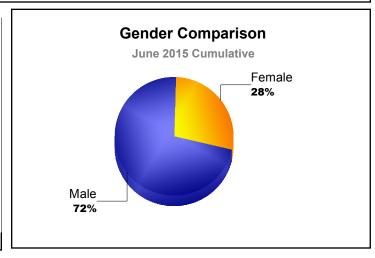
District 31 I As of June 2015 Cumulative

Year	New Clubs	Dropped Clubs	Gain/ Loss Clubs	New Members	Charter Members	Reinstate Members	Transfer Members	Total Member Added	Total Members Dropped	Gain/ Loss Members
2010-2011	0	0	0	146	0	5	17	168	-191	-23
2011-2012	0	0	0	113	0	7	9	129	-202	-73
2012-2013	1	0	1	84	25	8	11	128	-170	-42
2013-2014	0	0	0	119	0	7	21	147	-176	-29
2014-2015	0	0	0	105	2	6	14	127	-173	-46
Average	0	0	0	113	5	7	14	140	-182	-43









MBR0065 Page 1 of 1 7/23/2015 9:11:28AM